# See your whole deal pipeline in one place

Datasite Pipeline™

Dashboard


Welcome to your opportunity management dashboard. Use it to follow progress and performance at a glance. Identify data you can act upon, find targets faster, and prioritize opportunities. Keep team meetings focused with one central source of insight.



Customizable dashboards



widgets



## Simplify your setup

Customize widgets in moments from templates - or from scratch. Create different views for team management, board meetings, or investment committees.

#### Boost efficiency

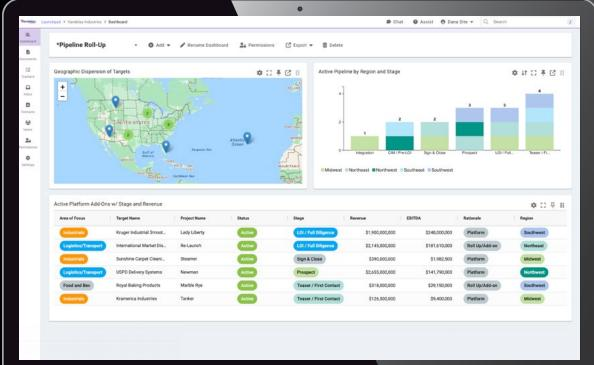
Reduce workload and manual data input when reporting on your pipeline health. No extra work needed to keep stakeholders informed. Export dashboards and widgets with a click.

#### Evaluate with ease

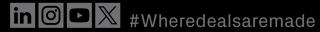
Create multiple charts to display and compare opportunity data. Quickly spot risks like inactive targets or slow deal flow, and monitor targets by stage, status, and more.

### Stay secure

Choose who sees what. For instance, grant a role access to a saved pipeline view, while restricting the role's access to other parts of the dashboard







Get in touch, visit www.datasite.com or contact: info@datasite.com AMERS +1 888 311 4100 | EMEA +44 20 3031 6300 | APAC +852 3905 4800 © Datasite. All rights reserved. All trademarks are property of their respective owners. DS-24.492-01

